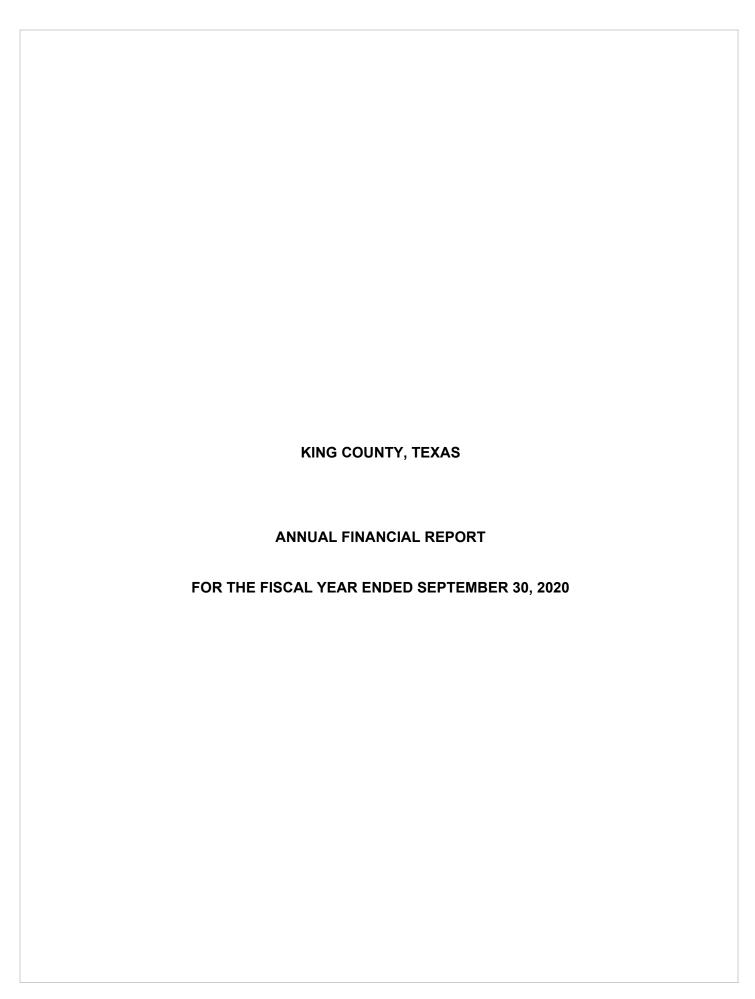
KING COUNTY, TEXAS

ANNUAL FINANCIAL REPORT

FOR THE FISCAL YEAR ENDED SEPTEMBER 30, 2020



KING COUNTY, TEXAS

ANNUAL FINANCIAL REPORT FOR THE YEAR ENDED SEPTEMBER 30, 2020

TABLE OF CONTENTS

	Statement Identification	Page <u>No.</u>
FINANCIAL SECTION		
Independent Auditor's Report		1
Management's Discussion and Analysis (Required Supplementary Information	on)	4
BASIC FINANCIAL STATEMENTS Government-Wide Financial Statements: Statement of Net Position Statement of Activities	Exhibit A-1 Exhibit A-2	10 11
Fund Financial Statements: Balance Sheet – Governmental Funds Reconciliation of the Governmental Funds	Exhibit A-3	12
Balance Sheet to the Statement of Net Position Statement of Revenues, Expenditures, and	Exhibit A-4	13
Changes in Fund Balances – Governmental Funds Reconciliation of the Statement of Revenues, Expenditures, and	Exhibit A-5	14
Changes in Fund Balances to the Statement of Activities Fiduciary Financial Statement:	Exhibit A-6	15
Statement of Fiduciary Net Position	Exhibit A-7	16
NOTES TO FINANCIAL STATEMENTS		17
REQUIRED SUPPLEMENTARY INFORMATION Schedule of Changes in Net Pension (Asset) Liability and Related Ratios Schedule of Employer Contributions Budgetary Comparison – General Fund	Exhibit B-1 Exhibit B-2 Exhibit B-3	33 34 35
Notes to Required Supplementary Information		36
COMBINING STATEMENTS Combining Balance Sheet – Non-Major Governmental Funds Combining Statement of Revenues, Expenditures, and Changes	Exhibit C-1	37
in Fund Balances – Non-Major Governmental Funds	Exhibit C-2	38
OTHER INFORMATION REQUIRED BY GOVERNMENT AUDITING STANDAR Report on Internal Control Over Financial Reporting and on Compliance and Other Matters Based on an Audit of Financial Statements	RDS	20
Performed in Accordance with Government Auditing Standards		39

BOLINGER, SEGARS, GILBERT & MOSS, L.L.P.

PHONE: (806) 747-3806

FAX: (806) 747-3815

8215 NASHVILLE AVENUE

Lubbock, Texas 79423-1954

Independent Auditor's Report

To the Honorable Judge and Members of the Commissioners' Court of King County, Texas

Report on the Financial Statements

We have audited the accompanying financial statements of the governmental activities, each major fund, and the aggregate remaining fund information of King County, Texas (the County), as of and for the fiscal year ended September 30, 2020, and the related notes to the financial statements, which collectively comprise the County's basic financial statements as listed in the table of contents.

Management's Responsibility for the Financial Statements

Management is responsible for the preparation and fair presentation of these financial statements in accordance with accounting principles generally accepted in the United States of America; this includes the design, implementation, and maintenance of internal control relevant to the preparation and fair presentation of financial statements that are free from material misstatement, whether due to fraud or error.

Auditor's Responsibility

Our responsibility is to express opinions on these financial statements based on our audit. We conducted our audit in accordance with auditing standards generally accepted in the United States of America and the standards applicable to financial audits contained in *Government Auditing Standards*, issued by the Comptroller General of the United States. Those standards require that we plan and perform the audit to obtain reasonable assurance about whether the financial statements are free from material misstatement.

An audit involves performing procedures to obtain audit evidence about the amounts and disclosures in the financial statements. The procedures selected depend on the auditor's judgment, including the assessment of the risks of material misstatement of the financial statements, whether due to fraud or error. In making those risk assessments, the auditor considers internal control relevant to the entity's preparation and fair presentation of the financial statements in order to design audit procedures that are appropriate in the circumstances, but not for the purpose of expressing an opinion on the effectiveness of the entity's internal control. Accordingly, we express no such opinion. An audit also includes evaluating the appropriateness of accounting policies used and the reasonableness of significant accounting estimates made by management, as well as evaluating the overall presentation of the financial statements.

We believe that the audit evidence we have obtained is sufficient and appropriate to provide a basis for our audit opinions.

Opinions

In our opinion, the financial statements referred to above present fairly, in all material respects, the respective financial position of the governmental activities, each major fund, and the aggregate remaining fund information of King County, Texas as of September 30, 2020, and the respective changes in financial position, thereof for the year then ended in accordance with accounting principles generally accepted in the United States of America.

Other Matters

Required Supplementary Information

Accounting principles generally accepted in the United States of America require that the management's discussion and analysis, schedule of changes in net pension asset/liability and related ratios, and budgetary comparison information on pages 4 through 9 and 33 through 35 be presented to supplement the basic financial statements. Such information, although not a part of the basic financial statements, is required by the Governmental Accounting Standards Board, who considers it to be an essential part of financial reporting for placing the basic financial statements in an appropriate operational, economic, or historical context. We have applied certain limited procedures to the required supplementary information in accordance with auditing standards generally accepted in the United States of America, which consisted of inquiries of management about the methods of preparing the information and comparing the information for consistency with management's responses to our inquiries, the basic financial statements, and other knowledge we obtained during our audit of the basic financial statements. We do not express an opinion or provide any assurance on the information because the limited procedures do not provide us with sufficient evidence to express an opinion or provide any assurance.

Other Information

Our audit was conducted for the purpose of forming opinions on the financial statements that collectively comprise the County's basic financial statements. The combining statements are presented for purposes of additional analysis and are not a required part of the basic financial statements.

The combining statements are the responsibility of management and were derived from and relate directly to the underlying accounting and other records used to prepare the basic financial statements. Such information has been subjected to the auditing procedures applied in the audit of the basic financial statements and certain additional procedures, including comparing and reconciling such information directly to the underlying accounting and other records used to prepare the basic financial statements or to the basic financial statements themselves, and other additional procedures in accordance with auditing standards generally accepted in the United States of America. In our opinion, the additional schedules are fairly stated, in all material respects, in relation to the basic financial statements as a whole.

Other Reporting Required by Government Auditing Standards

In accordance with *Government Auditing Standards*, we have also issued our report February 8, 2021, on our consideration of the County's internal control over financial reporting and on our tests of its compliance with certain provisions of laws, regulations, contracts, and grant agreements and other matters. The purpose of that report is to describe the scope of our testing of internal control over financial reporting and compliance and the results of that testing, and not to provide an opinion on internal control over financial reporting or on compliance. That report is an integral part of an audit performed in accordance with *Government Auditing Standards* in considering of the County's internal control over financial reporting and compliance.

Bolinger, Segars, Bilbert & Mass LLP

Certified Public Accountants

Lubbock, Texas

February 8, 2021

KING COUNTY, TEXAS

MANAGEMENT'S DISCUSSION AND ANALYSIS (Required Supplementary Information)

This section of King County's (the County) annual financial report presents our discussion and analysis of the County's financial performance during the fiscal year ended September 30, 2020. Please read it in conjunction with the County's financial statements.

FINANCIAL HIGHLIGHTS

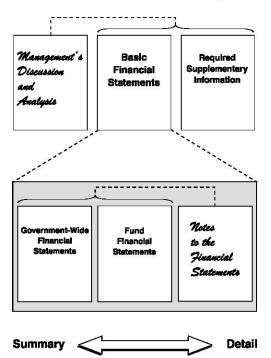
- The County's total combined net position was \$7,582,045 at September 30, 2020. Of this amount, \$3,796,133 (unrestricted net position) may be used to meet the County's ongoing obligations.
- During the year, the County's expenses were \$407,613 more than the \$2,074,161 generated in taxes and other revenues for governmental activities.
- The General Fund reported a fund balance this year of \$4,097,905, of which \$3,503,672 is the unassigned fund balance and is available for spending at the government's discretion.

OVERVIEW OF THE FINANCIAL STATEMENTS

This annual report consists of three parts—management's discussion and analysis (this section), the basic financial statements, and required supplementary information. The basic financial statements include two kinds of statements that present different views of the County:

- The first two statements are Government-Wide Financial Statements that provide both long-term and short-term information about the County's overall financial status.
- The remaining statements are Fund Financial Statements that focus on individual parts of the government, reporting the County's operations in more detail than the government-wide statements.
- The Governmental Funds statements tell how general government services were financed in the short-term as well as what remains for future spending.
- Fiduciary Fund statements provide information about the financial relationships in which the County acts solely as a trustee or agent for the benefit of others, to whom the resources in question belong.

Figure A-1. Required Components of the County's Annual Financial Report



The financial statements also include notes that explain some of the information in the financial statements and provide more detailed data. The statements are followed by a section of required supplementary information that further explains and supports the information in the financial statements. Figure A-1 shows how the required parts of this annual report are arranged and related to one another.

Figure A-2 summarizes the major features of the County's financial statements, including the portion of the County's government they cover and the types of information they contain. The remainder of this overview section of management's discussion and analysis explains the structure and contents of each of the statements.

FIGURE A-2
MAJOR FEATURES OF THE COUNTY'S GOVERNMENT-WIDE AND FUND STATEMENTS

Type of Statement	Government-Wide	Governmental Funds	Fiduciary Funds
Scope	Entire County's government (except fiduciary funds)	The activities of the County that are not proprietary or fiduciary	Instances in which the County is the trustee or agent for someone else's resources
Poguirod financial	Statement of net position	Balance Sheet	Statement of fiduciary net position
Required financial statements	Statement of activities	Statement of revenues, expenditures and changes in fund balances	Statement of changes in fiduciary net position
Accounting basis and measurement focus	Accrual accounting and economic resource focus	Modified accrual accounting and current financial resources focus	Accrual accounting and economic resources focus
Type of asset/liability information	All assets and liabilities, both financial and capital, short-term and long-term	due during the year or soon thereafter; no capital assets	All assets and liabilities, both short-term and long-term; the County's funds do not currently contain capital assets, although they can
Type of flow/outflow	All revenues and expenses during year, regardless of when cash is received or paid	Revenues for which cash is received during or soon after the end of the year; expenditures when goods or services are received	All revenues and expenses during year; regardless of when cash is received or paid

Government-Wide Statements

The government-wide statements are designed to provide readers with a broad overview of the County's finances, using accounting methods similar to those used by private-sector companies. The Statement of Net Position (Page 10) presents information on all of the County's assets and liabilities, with the difference between the two reported as net position. Over time, increases or decreases in net position may serve as a useful indicator of whether the County's financial position is improving or deteriorating when examined in conjunction with nonfinancial factors. The Statement of Activities (Page 11) presents information showing how the government's net position changed during the fiscal year. All changes in net position are reported as soon as the underlying event giving rise to the change occurs, regardless of the timing of related cash flows.

Both of these government-wide financial statements distinguish functions of the County that are principally supported by taxes and intergovernmental revenues (governmental activities) from other functions that are intended to recover all or a significant portion of their costs through user fees and charges (business-type activities). Governmental activities include general government, public safety, road and bridge, extension services, and culture and recreation. These activities are financed primarily by property taxes and grants.

Fund Financial Statements

The Fund Financial Statements provide more detailed information about the County's most significant funds – not the County as a whole. Funds are groupings of related accounts that the County uses to keep track of specific sources of funding and spending for particular purposes. The County, like other state and local governments, uses funds to show compliance with finance-related legal requirements as well as to control and manage money for other particular purposes.

The County has two types of funds:

• Governmental funds—Most of the County's basic services are included in governmental funds, which focus on short-term inflows and outflows of available resources and the balances of these resources that are available at the end of the year. Because the focus of governmental funds is narrower than that of the government-wide financial statements, it is useful to compare the information presented for governmental funds with similar information presented for governmental activities in the government-wide financial statements. By doing so, readers may better understand the long-term impact of the government's near term financing decisions. Both the Governmental Fund Balance Sheet and the Governmental Fund Statement of Revenues, Expenditures, and Changes in Fund Balances provide a reconciliation to facilitate this comparison between governmental funds and governmental activities. These reconciliations can be found on pages 13 and 15 of the basic financial statements section.

The County's primary governmental fund is the General Fund which is used to account for all financial resources except those required to be accounted for in another fund.

Special revenue funds are used to account for proceeds of specific revenue source that are legally restricted to expenditures for specific purposes or to finance particular functions or activities of the County.

The County adopts an annual appropriated budget for its General Fund. A budgetary comparison schedule has been provided on page 35 to demonstrate compliance with this budget.

• Fiduciary funds—The County is the trustee, or fiduciary, for certain funds. The County is responsible for ensuring that the assets reported in these funds are used for their intended purposes. All of the County's fiduciary activities are reported in a separate statement of fiduciary net position on page 16. Fiduciary funds are not reflected in the government-wide financial statements because the County cannot use these assets to finance its operations.

FINANCIAL ANALYSIS OF THE COUNTY AS A WHOLE

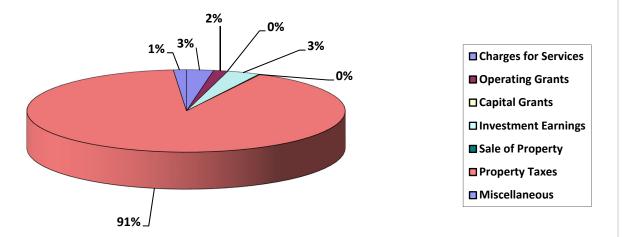
The County's combined net position was \$7,582,045 at September 30, 2020. The largest portion of the County's net position, \$4,305,014, reflects its cash, investments, accounts receivable, inventories and net pension asset, with the remainder \$3,561,605 reported as capital assets.

Table A-1 King County's Net Position

(in thousands)

,	,	September 30,				
		2020		2019		
Current and Other Assets Capital and Non-Current Assets	\$	4,194 3,673	\$	4,227 3,903		
Total Assets	\$	7,867	\$	8,130		
Deferred Outflows of Resources	\$	360	\$	526		
Current Liabilities Non-Current Liabilities	\$	45 114	\$	10 378		
Total Liabilities	\$	159	\$	388		
Deferred Inflows of Resources Net Position	\$	486	\$	278		
Net Investment in Capital Assets Restricted Unrestricted	\$	3,455 331 3,796	\$	3,784 320 3,886		
Total Net Position	\$	7,582	\$	7,990		

Changes in Net Position - The County's net position decreased by \$407,613 during the current fiscal year.



Governmental Activities - Total revenues for the fiscal year ending September 30, 2020 were \$2,074,163. Approximately 91% of the County's revenue comes from taxes, while 3% comes from charges for services. Investment income accounts for approximately 3% of total revenues. Operating grants, capital grants, sale of property, and miscellaneous revenues account for 3% of total revenues.

Expenses increased by approximately \$123,000 from the prior year (about a 5% increase).

Table A-2 King County Changes in Net Position

(in thousands)

	September 30,				
		2020		2019	
Revenues:			<u>-</u>		
Program Revenues					
Charge for Services	\$	57	\$	63	
Operating Grants and Contributions		30		93	
General Revenues					
Property Taxes		1,888		1,775	
Investment Earnings		69		45	
Miscellaneous		27		30	
Sale of Property		4		13	
Total Revenues	\$	2,075	\$	2,019	
Expenses:					
General Administration	\$	751	\$	769	
Judicial		148		182	
Public Safety		475		277	
Road and Bridge		925		944	
Culture and Recreation		90		93	
Extension Service		94		95	
Total Expenses	\$	2,483	\$	2,360	
Increase in Net Position	\$	(408)	\$	(341)	
Beginning Net Position		7,990		8,331	
Ending Net Position	\$	7,582	\$	7,990	

FINANCIAL ANALYSIS OF THE COUNTY'S FUNDS

As of the end of the fiscal year, the County's General Fund reported a fund balance of \$4,097,905, an decrease of \$70,961 under the prior year. The unassigned fund balance is \$3,503,672 and is available for spending at the government's discretion.

Key factor in the decrease of fund balance:

Expenses exceeded revenues by \$74,415.

As a measure of the fund's liquidity, it may be useful to compare unassigned fund balances to total fund expenditures. Unassigned fund balances represent 164% of total General Fund expenditures.

General Fund Budgetary Highlights - At the end of the year, actual expenditures were \$5,271 over final budgeted amounts. Actual revenues were under final budgeted amounts by \$511,036.

CAPITAL ASSETS AND DEBT ADMINISTRATION

Capital Assets — As of September 30, 2020, the County had invested \$7.1 million in a broad range of capital assets, including land, buildings and improvements, vehicles, and equipment.

Events affecting capital assets during the year were:

Purchased a zero turn mower and a poly tank.

More detailed information about the County's capital assets can be found on page 25.

Table A-3 King County's Capital Assets

(in thousands)

`	,	September 30,					
		2020		2019			
Land	\$	25	\$	25			
Buildings and Improvements		4,395		4,395			
Vehicles and Equipment		2,694		2,725			
Total	\$	7,114	\$	7,145			
Total Accumulated Depreciation	\$	3,552	\$	3,242			
Net Capital Assets	\$	3,562	\$	3,903			

Long-Term Debt — The County has a capital lease payable in the amount of \$106,495 at September 30, 2020. This capital lease is related to the 2020 Mack Truck.

ECONOMIC FACTORS AND NEXT YEAR'S BUDGETS AND RATES

- The appraised value used for the 2020-2021 budget preparation is estimated to be \$165,749,700, down 17% from 2019.
- The tax rate established for 2020 is \$0.9347, the same rate used for 2019.
- Inflationary trends in the region compare favorably to national indices.

These factors and others were taken into consideration when preparing the General Fund budget for the 2020 fiscal year.

Amounts available for appropriation in the General Fund budget are \$2,169,894, a decrease of 15.6% under the final 2019-2020 budget of \$2,571,482.

Budgeted expenditures are expected to decrease approximately .006% to \$2,122,728. The County has budgeted \$222,000 in cash reserves to cover any shortages.

If these estimates are realized, the County's budgetary General Fund balance is expected to decrease by \$174,834.

CONTACTING THE COUNTY'S FINANCIAL MANAGEMENT

This financial report is designed to provide our citizens, taxpayers, customers, investors, and creditors with a general overview of the County's finances and to demonstrate the County's accountability for the money it receives. Questions concerning any of the information provided in this report or requests for additional financial information should be directed to the Office of the King County Treasurer, County Courthouse, Highway 82, Guthrie, Texas 79236.



-10-KING COUNTY, TEXAS

Exhibit A-1

STATEMENT OF NET POSITION SEPTEMBER 30, 2020

		Primary
		Government
	(Sovernmental
		Activities
ASSETS:		
Cash and Cash Equivalents	\$	299,891
Investments - Current		3,579,826
Interest Receivable		14,316
Taxes and Accounts Receivables, net		3,077
Office Receivables, net		2,400
Inventory		294,264
Noncurrent Assets		
Net Pension Asset		111,240
Capital Assets (Net of Accumulated Depreciation):		
Land		24,625
Buildings and Improvements		2,866,400
Machinery and Equipment		670,580
Total Assets	\$	7,866,619
DEFERRED OUTFLOWS OF RESOURCES:		
Pension Plan - Employer Contributions Made After Measurement Period	\$	60,260
Pension Plan - Assumption Changes	Ψ	5,740
Pension Plan - Difference in Expected and Actual Experience		8,572
Pension Plan - Difference in Expected and Actual Experience Pension Plan - Difference in Projected and Actual Earnings		285,344
Total Deferred Outflows of Resources	<u>\$</u>	359,916
Total Deferred Outflows of Nesources	Ψ	339,910
LIABILITIES:		
Accounts Payable	\$	45,243
Noncurrent Liabilities		
Capital Lease Payable		106,495
Accrued Compensated Absences		7,005
Total Liabilities	\$ <u></u>	158,743
DEFERRED INFLOWS OF RESOURCES:		
Pension Plan - Difference in Expected and Actual Experience		69,495
Pension Plan - Difference in Projected and Actual Earnings		416,252
Total Deferred Inflows of Resources	\$	485,747
NET DOCITION.		
NET POSITION: Net Investment in Capital Assets	\$	3,455,110
Restricted For	Φ	3,433,110
		000 407
Road & Bridge		292,437
Sheriff Education JP Technology		3,068
6 ;		98
Courthouse Security		235
Records Management		27,432
Cemetery		7,532
Unrestricted	<u>_</u>	3,796,133
Total Net Position	\$ <u></u>	7,582,045

-11-KING COUNTY, TEXAS

Exhibit A-2

STATEMENT OF ACTIVITIES FOR THE YEAR ENDED SEPTEMBER 30, 2020

Functions/Programs	_	Expenses	С	nes, Fees & harges for Services	<u> </u>	am Revenues Operating Grants & ontributions	Capital Grants and Contributions	_	Net (Expense) Revenue and Changes in Net Position Primary Gov. Governmental Activities
PRIMARY GOVERNMENT:									
Governmental Activities General Government Judicial Public Safety Road and Bridge Cultural and Recreation Extension Service	\$	751,009 147,998 474,844 924,846 89,542 93,535	\$	19,820 10,467 26,358	\$	3,992 685 25,589	\$	\$	(727,197) (137,531) (447,801) (899,257) (89,542) (93,535)
Total Governmental Activities	\$	2,481,774	\$	56,645	\$	30,266	\$0	\$	(2,394,863)
	Pr In Mi	al Revenues: operty Taxes vestment Earr scellaneous In ale of Real and	ncome d Perso	nal Property eneral Rever	uues			\$ 	1,887,489 68,995 27,312 3,454 1,987,250
	Chang			cheral rever	iuco			\$_ \$	
	Net Po	e in Net Positi sition - Beginr sition - Ending	ning					φ - \$	(407,613) 7,989,656 7,582,045

-12-KING COUNTY, TEXAS

Exhibit A-3

BALANCE SHEET GOVERNMENTAL FUNDS SEPTEMBER 30, 2020

ASSETS:	_	Major Fund General Fund		Nonmajor overnmental Funds		Total Governmental Funds
Cash and Cash Equivalents	\$	269,058	\$	30,833	\$	299,891
Investments - Current	Ψ	3,579,826	Ψ	00,000	Ψ	3,579,826
Taxes Receivable		9,199				9,199
Allowance for Uncollectible Taxes (Credit)		(6,122)				(6,122)
Inventory		294,264				294,264
Total Assets	\$	4,146,225	\$	30,833	\$	4,177,058
LIABILITIES:						
Accounts Payable	\$	45,243	\$		\$	45,243
Total Liabilities	\$	45,243	\$	0	\$	45,243
DEFERRED INFLOWS OF RESOURCES:						
Unavailable Revenue - Property Taxes	\$	3,077	\$		\$	3,077
Total Deferred Inflows of Resources	\$	3,077	\$	0	\$	3,077
FUND BALANCES:						
Nonspendable:						
Inventory	\$	294,264	\$		\$	294,264
Restricted For:						
Road & Bridge		292,437				292,437
Sheriff Education				3,068		3,068
JP Technology				98		98
Courthouse Security				235		235
Records Management		7 522		27,432		27,432
Cemetery		7,532				7,532
Unassigned: Reported in the General Fund		3,503,672				3,503,672
Total Fund Balances	<u>\$</u>	4,097,905	\$	30,833	\$	4,128,738
	Ψ	-1,007,000	Ψ	30,033	Ψ	7,120,100
Total Liabilities, Deferred Inflows of Resources, and Fund Balances	\$	4,146,225	\$	30,833	\$	4,177,058
resources, and rund parafices	Ψ	4,140,223	Ψ	30,033	Ψ_	4,177,000

-13-KING COUNTY, TEXAS

Exhibit A-4

RECONCILIATION OF THE GOVERNMENTAL FUNDS BALANCE SHEET TO THE STATEMENT OF NET POSITION SEPTEMBER 30, 2020

Total Fund Balances - Governmental Funds Balance Sheet	\$ 4,128,738
Amounts reported for governmental activities in the Statement of Net Position (SNP) are different because:	
Capital assets used in the governmental activities are not reported in the funds.	3,561,605
Net pension liability and deferred outflows and inflows are not recognized in the governmental funds.	(14,591)
Payables for compensated absences which are not due in the current period are not reported in the fund.	(7,005)
Payables for capital leases which are not due in the current period are not reported in the funds.	(106,495)
Revenues unavailable to pay for current period expenditures are deferred in the funds.	3,077
Interest receivable on investments is not recorded in the funds.	14,316
To record the Justice of the Peace and County/Dist. Clerk Fines.	2,400
Net Assets of Governmental Activities - Statement of Net Position	\$ 7,582,045

-14-KING COUNTY, TEXAS

Exhibit A-5

STATEMENT OF REVENUES, EXPENDITURES, AND CHANGES IN FUND BALANCES GOVERNMENTAL FUNDS FOR THE YEAR ENDED SEPTEMBER 30, 2020

Davagas	_	Major Fund General Fund		Nonmajor Governmental Funds	(Total Governmental Funds
Revenue:	¢.	4 00E ECE	φ		ф	4 00E ECE
Property Taxes	\$	1,885,565	\$		\$	1,885,565
License and Permits		19,820		005		19,820
Intergovernmental Revenue and Grants		29,581 10,467		685		30,266 10,467
Charges for Services Fines and Fees		25,331		4,008		29,339
		62,370		4,006		62,370
Investment Earnings		1,200				1,200
Rents and Royalties Other Revenue		26,112				26,112
Total Revenues	<u>\$</u>	2,060,446	\$	4,693	\$	2,065,139
Total Nevertues	Ψ	2,000,440	Ψ_	4,093	Ψ	2,005,139
Expenditures:						
Current:						
General Government	\$	695,312	\$	5,809	\$	701,121
Judicial	•	108,470	•	-,	•	108,470
Public Safety		447,952		893		448,845
Road & Bridge		739,459				739,459
Cultural and Recreation		54,521				54,521
Extension Service		89,147				89,147
Total Expenditures	\$	2,134,861	\$_	6,702	\$	2,141,563
Excess of Revenues		, - ,	· -	-, -	· -	, , , ,
Over Expenditures	\$	(74,415)	\$_	(2,009)	\$_	(76,424)
Other Financing Sources:						
Sale of Real and Personal Property	\$	3,454	\$		\$	3,454
Total Other Financing Sources	\$	3,454	\$	0	\$	3,454
Č						·
Net Change in Fund Balances	\$	(70,961)	\$	(2,009)	\$	(72,970)
Fund Balances - Beginning		4,168,866		32,842	_	4,201,708
Fund Balances - Ending	\$	4,097,905	\$_	30,833	\$	4,128,738

-15-KING COUNTY, TEXAS

Exhibit A-6

RECONCILIATION OF THE STATEMENT OF REVENUES, EXPENDITURES, AND CHANGES IN FUND BALANCES TO THE STATEMENT OF ACTIVITIES FOR THE YEAR ENDED SEPTEMBER 30, 2020

Net Change in Fund Balances - Total Governmental Funds	\$	(72,970)
Amounts reported for governmental activities in the Statement of Activities (SOA) are different because:		
Current year capital outlay payments are expenditures in the Fund Financial Statements, but they should be shown as increases in capital assets in the Government-Wide Financial Statements. The net effect of removing the current year capital outlay is to increase net assets.		9,329
Depreciation is not recognized as an expense in governmental funds since it does not require the use of current financial resources. The net effect of the current year's depreciation is to decrease net assets.		(350,538)
Principal payments are recorded as expenditures in the funds but excluded in the SOA.		12,546
Net change in pension expense to convert amounts paid in for the governmental funds to accrued pension expense for governmental activities.		(10,285)
Compensated absences are reported as the amount earned in the SOA but as the amount paid in the funds.		(1,263)
To record the change in the Justice of the Peace and County/Dist. Clerk fines receivable.		(2,981)
The change in accrued interest income on investments is reflected in the SOA.		6,625
Certain property tax revenues are deferred in the funds. This is the change in these amounts this year.	_	1,924
Change in Net Position of Governmental Activities - Statement of Activities	\$_	(407,613)

-16-KING COUNTY, TEXAS

Exhibit A-7

STATEMENT OF FIDUCIARY NET POSITION FIDUCIARY FUNDS SEPTEMBER 30, 2020

	 Agency Fund
ASSETS:	
Current Assets	
Cash and Cash Equivalents	\$ 3,184
Total Current Assets	\$ 3,184
LIABILITIES:	
Current Liabilities	
Due to Others	\$ 3,184
Total Current Liabilities	\$ 3,184



-17-KING COUNTY, TEXAS

NOTES TO FINANCIAL STATEMENTS FOR THE FISCAL YEAR ENDED SEPTEMBER 30, 2020

I. SUMMARY OF SIGNIFICANT ACCOUNTING POLICIES

A. REPORTING ENTITY

The authority of county governments and their specific functions and responsibilities are created by and are dependent upon laws and legal regulations of the Texas State Constitution and V.A.C.S. King County, Texas (the County) operates under a county judge/commissioners court type of government as provided by state statute.

The accounting and reporting framework and the more significant accounting principles and practices are discussed in subsequent sections of this note. The remainder of the notes are organized to provide explanations, including required disclosures, of the County's financial activities for the fiscal year ended September 30, 2020.

The County is a body, corporate and political, which performs all local government functions within its jurisdiction. The County is governed by an elected County Judge and four County Commissioners elected from individual precincts. The Judge and four Commissioners form the governing body, the Commissioners' Court. Various branches of the County government are led by duly elected officials who serve in their positions. These other elected officials are responsible only to the voters for their performance and for the operations of their individual offices but must seek budget approval from the Commissioners' Court. There are no component units (other governmental entities) over which the County exercises significant controls or has oversight responsibility.

B. GOVERNMENT-WIDE AND FUND FINANCIAL STATEMENTS

The Statement of Net Position and the Statement of Activities are Government-Wide Financial Statements. They report information on all of the King County non-fiduciary activities with most of the interfund activities removed. Governmental activities include programs supported primarily by taxes, fines and fees, grants, and other intergovernmental revenues.

The Statement of Activities presents a comparison between expenses and program revenues for each function of the County's governmental activities. Direct expenses are those that are specifically associated with a program or function and, therefore, are clearly identifiable to a particular function. Program revenues include a) fees, fines, and charges paid by the recipients of goods or services offered by the program, and b) grants and contributions that are restricted to meeting the operational or capital requirements of a particular program. Revenues that are not classified as program revenues, including all taxes, are presented as general revenues.

Interfund activities between governmental funds appear as due to/due from on the Governmental Fund Balance Sheet and as other resources and other uses on the Governmental Fund Statement of Revenues, Expenditures, and Changes in Fund Balance. All interfund transactions between governmental funds are eliminated on the Government-Wide Statements. Interfund activities between governmental funds and fiduciary funds remain as due to/due from on the Government-Wide Statement of Activities.

-18-KING COUNTY, TEXAS

NOTES TO FINANCIAL STATEMENTS FOR THE FISCAL YEAR ENDED SEPTEMBER 30, 2020

The fund financial statements provide reports on the financial condition and results of operations for two fund categories – governmental and fiduciary. Since the resources in the fiduciary funds cannot be used for the County's operations, they are not included in the Government-Wide Financial Statements. The County considers some governmental funds major and reports their financial condition and results of operations in a separate column.

C. MEASUREMENT FOCUS, BASIS OF ACCOUNTING, AND FINANCIAL STATEMENT PRESENTATION

The Government-Wide Financial Statements use the economic resources measurement focus and the accrual basis of accounting. Revenues are recorded when earned and expenses are recorded when a liability is incurred, regardless of the timing of the related cash flows. Property taxes are recognized as revenues in the year for which they are levied. Grants and similar items are recognized as revenue as soon as all eligibility requirements imposed by the provider have been met.

Governmental fund financial statements use the current financial resources measurement focus and the modified accrual basis of accounting. With this measurement focus, only current assets, current liabilities and fund balances are included on the balance sheet. Operating statements of these funds present net increases and decreases in current assets (i.e., revenues and other financing sources and expenditures and other financing uses).

Under the modified accrual basis of accounting, revenues are recognized in the accounting period in which they become measurable and available. Available means collectible within the current period or expected to be collected within 60 days after year end and be used to pay liabilities of the current period. Expenditures are generally recognized in the accounting period in which the fund liability is incurred, if measurable. Exceptions to this general rule include principal and interest on general long-term obligations which are recognized when due. This exception is in conformity with generally accepted accounting principles. Agency funds are purely custodial (assets equal liabilities) and, thus, do not involve measurement of results of operations.

Property tax revenues and sales tax receipts are considered measurable and available when collected by the respective intermediary collecting agency and recognized as revenue at that time. Property tax revenues are considered measurable at the time of levy and are recognized as deferred revenue and taxes receivable, net of an allowance for estimated uncollectible taxes, at that time. Property tax revenues are considered available if collected within 60 days subsequent to year end. However, the amount of taxes collected in the period 60 days subsequent to year end are considered immaterial and not recorded as current year revenue. All tax collections expected to be received subsequent to year end are, therefore, reported as deferred revenues. Licenses and permits, fines and forfeits, and miscellaneous revenues are recorded as revenues when received in cash because they are generally not measurable until actually received. Investment earnings are recorded on the accrual basis in all funds.

-19-KING COUNTY, TEXAS

NOTES TO FINANCIAL STATEMENTS FOR THE FISCAL YEAR ENDED SEPTEMBER 30, 2020

Intergovernmental revenues are recorded on a basis applicable to the legal and contractual requirements of the individual grant programs. If funds must be expended on the specific purpose or project before any amounts will be paid to the County, revenues are recognized as the expenditures or expenses are recorded. If funds are virtually unrestricted and irrevocable, except for failure to comply with required compliance requirements, revenues are recognized when received or susceptible to accrual. Federal and State grants awarded on the basis of entitlement periods are recorded as intergovernmental receivables and revenues when entitlement occurs. All other federal reimbursable-type grants are recorded as intergovernmental receivables and revenues when the related expenditures are incurred.

Fiduciary Funds are accounted for on a flow of economic resources measurement focus and utilize the accrual basis of accounting. This basis of accounting recognizes revenues in the accounting period in which they are earned and become measurable and expenses in the accounting period in which they are incurred and become measurable. The County applies all GASB pronouncements as well as the Financial Accounting Standards Board pronouncements issued on or before November 30, 1989, unless these pronouncements conflict or contradict GASB pronouncements. With this measurement focus, all assets and all liabilities associated with the operation of these funds are included on the Statement of Net Position.

D. FUND ACCOUNTING

The County applies GASB Statement No. 54, Fund Balance Reporting and Governmental Fund Type Definitions for the fiscal year ended September 30, 2020. This Statement establishes criteria for classifying governmental fund balances into specifically defined classifications. Classifications are hierarchical and are based primarily on the extent to which the County is bound to honor constraints on the specific purposes for which the amounts in the funds may be spent. Application of the Statement requires the County to classify and report amounts in the appropriate fund balance classifications. The County's accounting and finance policies are used to interpret the nature and/or requirements of the funds and their corresponding assignment of restricted, committed, assigned, or unassigned. From interpretation of the adopted policy the County will spend its fund in the following order: Committed, Assigned, and Unassigned, if more than one classification of fund balance is available.

The County reports the following classifications:

Nonspendable Fund Balance – Nonspendable fund balances are amounts that cannot be spent because they are either (a) not in spendable form – such as inventory or prepaid insurance or (b) legally or contractually required to be maintained intact – such as a trust that must be retained in perpetuity.

Restricted Fund Balance – Restricted fund balances are restricted when constraints placed on the use of resources are either (a) externally imposed by creditors, grantors, contributors, or laws or regulations of other governments or (b) imposed by law through constitutional provisions or enabling legislation.

Restrictions are placed on fund balances when legally enforceable legislation establishes the County's right to assess, levy, or charge fees to be used for a specific purpose – such as the County's property tax revenue for debt service requirements, which must be used to repay debt. Legal enforceability means that the County can be compelled by an external party to use resources created by enabling legislation only for the purposes specified by the legislation.

-20-KING COUNTY, TEXAS

NOTES TO FINANCIAL STATEMENTS FOR THE FISCAL YEAR ENDED SEPTEMBER 30, 2020

Committed Fund Balance – Committed fund balances are amounts that can only be used for specific purposes as a result of constraints imposed by the Commissioners' Court. Committed amounts cannot be used for any other purposes unless the Commissioners' Court removes those constraints by taking the same type of actions (legislation, resolution, and ordinance). Committed fund balances include non-liquidated encumbrances at year end that are carried forward to the next fiscal year. Amounts in the committed fund balance classification may be used for other purposes with appropriate due process by the Commissioners' Court. Committed fund balances differ from restricted balances because the constraints on their use do not come from outside parties, constitutional provisions, or enabling legislation.

Assigned Fund Balance – Assigned fund balances are amounts that are constrained by the County's intent to be used for specific purposes, but are neither restricted nor committed. Intent is expressed by (a) the County Treasurer or (b) an appointed body or official to which the Commissioners' Court has delegated the authority to assign, modify, or rescind amounts to be used for specific purposes.

Assigned fund balance includes (a) all remaining amounts that are reported in governmental funds (other than the General Fund) that are not classified as nonspendable, restricted, or committed, and (b) amounts in the General Fund that are intended to be used for a specific purpose. Specific amounts that are not restricted or committed in a special revenue, capital projects, debt service, or permanent fund, are assigned for purposes in accordance with the nature of their fund type. Assignment with the General Fund conveys that the intended use of those amounts is for specific purposes that are narrower than the general purposes of the County itself.

Unassigned Fund Balance – Unassigned fund balance is the residual classification for the General Fund. This classification represents General Fund balance that has not been assigned to other funds, and that has not been restricted, committed, or assigned to specific purposes within the General Fund.

The accounts of the County are organized on the basis of funds, each of which is considered a separate accounting entity. The operations of each fund are accounted for with a separate set of self-balancing accounts that comprise its assets, liabilities, fund balances, revenues, and expenditures or expenses, as appropriate. Government resources are allocated to and accounted for in individual funds based upon the purposes for which they are to be spent and the means by which spending activities are controlled. County funds do not include funds held by County offices, which are not yet remitted to the County Treasurer. County funds are amounts which have been received by the County Treasurer and which are subject to control by the Commissioners' Court. These various County funds, which are reported as Governmental Funds in the financial statements of this report, are grouped into two fund types: General Fund and Special Revenue Funds. The remaining funds held by other County offices are reported as Fiduciary Funds and are not subject to control by the Commissioner's Court.

The County maintains the following funds:

Major Governmental Fund:

General Fund - The General Fund is the general operating fund of the County. It is used to account for all financial resources except those required to be accounted for in another fund.

-21-KING COUNTY, TEXAS

NOTES TO FINANCIAL STATEMENTS FOR THE FISCAL YEAR ENDED SEPTEMBER 30, 2020

Non-Major Governmental Funds:

Special Revenue Funds - Special Revenue Funds are used to account for the proceeds of specific revenue sources (other than special assessments, expendable trusts, or major capital projects) that are legally restricted to expenditures for specified purposes, or designated to finance particular functions or activities of the County.

Fiduciary Funds:

Fiduciary Funds, which include funds held by County offices, also are used to account for assets held by the County in a trustee capacity or as an agent for individuals, private organizations, other government, and/or other funds. These include Agency Funds. Agency Funds are custodial in nature (assets equal liabilities) and do not involve measurement of results of operations. Formal budgetary accounting is not required for Fiduciary Funds.

E. OTHER ACCOUNTING POLICIES

- 1. The County considers all highly liquid investments purchased with an original maturity of three months or less to be cash equivalents.
- 2. Capital assets include land, buildings and improvements, and vehicles and equipment and are reported in the applicable governmental activities columns in the Government-Wide Financial Statements. Capital assets are defined by the County as assets with an initial, individual cost of more than \$5,000 and an estimated useful life in excess of two years. Such assets are recorded at historical cost or estimated historical cost if purchased or constructed. Donated capital assets are recorded at estimated fair market value at the date of donation.

The costs of normal maintenance and repairs that do not add to the value of the asset or materially extend assets lives are not capitalized. Major outlays for capital assets and improvements are capitalized as projects are constructed.

Buildings and improvements and vehicles and equipment of the County are depreciated using the straight line method over the following estimated useful lives:

Assets	Years
Buildings and Improvements	22-40
Vehicles and Equipment	7-10

- 3. The County provides statutory workers' compensation insurance for its employees through Henderson Agency, Inc., an independent insurance provider.
- 4. The County reports inventories of raw material using the first-in, first-out method of valuation. Materials are recorded as expenditures when they are consumed.

-22-KING COUNTY. TEXAS

NOTES TO FINANCIAL STATEMENTS FOR THE FISCAL YEAR ENDED SEPTEMBER 30, 2020

- 5. In addition to assets, the Statement of Net Position will sometimes report a separate section for deferred outflows of resources. This separate financial statement element, deferred outflows of resources, represents a consumption of net position that applies to a future period(s) and so will not be recognized as an outflow of resources (expense/expenditure) until then.
- 6. In addition to liabilities, the balance sheet will sometimes report a separate section for deferred inflows of resources. This separate financial statement element, deferred inflows of resources, represents an acquisition of net position that applies to a future period(s) and so will not be recognized as an inflow of resources (revenue) until that time. The County has only one type of item, which arises only under a modified accrual basis of accounting, which qualifies for reporting in this category. Accordingly, the item, unavailable revenue, is reported only in the governmental funds balance sheet. The governmental funds report unavailable revenues from property taxes. These amounts are deferred and recognized as an inflow of resources in the period that the amounts become available.

II. PROPERTY TAX

Property taxes are levied by October 1st in conformity with Subtitle E, Texas Property Tax Code. Taxes are due on receipt of the tax bill and are delinquent if not paid before February 1st of the year following the year in which imposed. On January 1st of each year, a tax lien attaches to property to secure the payment of all taxes, penalties, and interest ultimately imposed.

Legislation was passed in 1979 and amended in 1981 by the Texas Legislature that affects the methods of property assessment and tax collection in the County. This legislation, with certain exceptions, exempts intangible personal property, household goods, and family-owned automobiles from taxation. In addition, this legislation creates a "Property Tax Code" and provides, among other things, for the establishment of county wide Appraisal Districts and for the State Property Tax Board which commenced operation in January of 1980.

King County Appraisal District appraises property values in the County. The King County Tax Assessor-Collector assesses and collects the County's property taxes. The County is required under the Property Tax Code to assess all property within the Appraisal District on the basis of 100% of its appraised value and is prohibited from applying any assessment ratios. Beginning January 1, 1984, the value of property within the Appraisal District must be reappraised every three years. The County may challenge appraised values established by the Appraisal District through various appeals and, if necessary, legal action. Under this legislation, the County continues to set tax rates on County property. However, if the effective tax rates for bonds and other contractual obligations and adjustments for new improvements, exceeds the rate for the previous year by more than eight percent, qualified voters of the County may petition for an election to determine whether to limit the tax rate to no more than eight percent above the effective tax rate of the previous year.

-23-KING COUNTY, TEXAS

NOTES TO FINANCIAL STATEMENTS FOR THE FISCAL YEAR ENDED SEPTEMBER 30, 2020

The County is permitted by Article 8, Section 9 of the State of Texas Constitution to levy taxes up to \$0.80 per \$100 of assessed valuation for general governmental services including the payment of principal and interest on general obligation long-term debt. A practical limitation on taxes levied for debt service is \$1.50 per \$100 of assessed valuation as established by the Attorney General of the State of Texas. The tax rates assessed for the year ended September 30, 2020 to finance maintenance and operations of the County was \$0.6830 per \$100 of assessed valuation. The County also has a Farm-to-Market/Flood Control tax rate of \$0.2517 per \$100 of assessed valuation.

The County's taxes on real property are a lien against such property until paid. The County may foreclose real property upon which it has a lien for unpaid taxes. Although the County makes little effort to collect delinquent taxes through foreclosure proceedings, delinquent taxes on property not otherwise collected are generally paid when there is a sale or transfer of the title on property.

III. DETAILED NOTES ON ALL FUNDS AND ACCOUNT GROUPS

A. DEPOSITS AND INVESTMENTS

Legal and Contractual Provisions Governing Deposits and Investments

The funds of the County must be deposited and invested under the terms of a contract, contents of which are set out in the Depository Contract Law. The depository bank places approved pledged securities for safekeeping and trust with the County's agent bank in an amount sufficient to protect County funds on a day-to-day basis during the period of the contract. The pledge of approved securities is waived only to the extent of the depository bank's dollar amount of Federal Deposit Insurance Corporation (FDIC) insurance.

At September 30, 2020, the carrying amount of the County's deposits was \$299,891 and the bank balance was \$323,470.

The Public Funds Investment Act (Government Code Chapter 2256) (the Act) contains specific provisions in the areas of investment practices, management reports and establishment of appropriate policies. Among other things, it requires the County to adopt, implement, and publicize an investment policy. That policy must address the following areas: (1) safety of principal and liquidity, (2) portfolio diversification, (3) allowable investments, (4) acceptable risk levels, (5) expected rates of return, (6) maximum allowable stated maturity of portfolio investments, (7) maximum average dollar-weighted maturity allowed based on the stated maturity date for the portfolio, (8) investment staff quality and capabilities, and (9) bid solicitation preferences for certificates of deposit. Statutes authorize the County to invest in (1) obligations of the U.S. Treasury, certain U.S. agencies, and the State of Texas, (2) certificates of deposit, (3) certain municipal securities, (4) money market savings accounts, (5) repurchase agreements, (6) bankers acceptances, (7) mutual funds, (8) investment pools, (9) guaranteed investment contracts, and (10) common trust funds. The Act also requires the County to have independent auditors perform test procedures related to investment practices as provided by the Act. The County is in substantial compliance with the requirements of the Act and with local policies.

The carrying value of investments (certificates of deposit with original maturity of more than three months and investments through Financial Northeastern Companies (FNC)) at September 30, 2020 was \$3,579,826.

-24-KING COUNTY, TEXAS

NOTES TO FINANCIAL STATEMENTS FOR THE FISCAL YEAR ENDED SEPTEMBER 30, 2020

Investments, including derivative instruments that are not hedging derivatives, are measured at fair value on a recurring basis. Recurring fair value measurements are those that Governmental Accounting Standards Board require or permit in the statements at the end of each reporting period. Fair value measurements are categorized based on the valuation inputs used to measure an asset's fair value: Level 1 inputs are quoted prices in active markets for identical assets; Level 2 inputs are significant other observable inputs; Level 3 inputs are significant unobservable inputs. The County's investments as of September 30, 2020 were all considered Level 1 and 2.

Policies Governing Deposits and Investments:

In compliance with the Public Funds Investment Act, the County has adopted a deposit and investment policy.

That policy does not address the following risks:

Custodial Credit Risk – Deposits: This is the risk that in the event of bank failure, the County's deposits may not be returned to it. The County was not exposed to custodial credit risk since its deposits at year-end and during the year ended September 30, 2020 were covered by depository insurance or by pledged collateral held by the County's agent bank.

The County's investments are certificates of deposits with FNB Asperment and brokered certificates of deposit and money market funds with FNC. These investments are covered by pledged securities and/or FDIC insurance.

B. DISAGGREGATION OF RECEIVABLES AND PAYABLES

In the Government-Wide Statement of Net Position, the County reported the following receivables:

	_	Balance	_	Allowance	Net
Taxes and Accounts Receivables	\$	9,199	\$	6,122	\$ 3,077
Interest Receivable		14,316			14,316
Office Receivables		79,456	_	77,056	2,400
	\$	102,971	\$	83,178	\$ 19,793

Payables at September 30, 2020 were as follows:

		Accounts
	_	Payable
General Fund	\$	45,243

-25-KING COUNTY, TEXAS

NOTES TO FINANCIAL STATEMENTS FOR THE FISCAL YEAR ENDED SEPTEMBER 30, 2020

C. CAPITAL ASSET ACTIVITY

Capital asset activity for the County for the year ended September 30, 2020 was as follows:

		Balance October 1, 2019		Additions	R	etirements	S	Balance September 30, 2020
Governmental Activities Non-Depreciable Assets	_	04.005	_				_	04.005
Land	\$ _	24,625	\$		\$		\$ <u>_</u>	24,625
Total Non-Depreciable Assets	\$_	24,625	\$	0	\$	0	\$	24,625
Depreciable Assets Buildings and Improvements Vehicles and Equipment	\$	4,394,561 2,725,158	\$	9,329	\$	40,451	\$	4,394,561 2,694,036
Total Depreciable Assets	\$_	7,119,719	\$	9,329	\$	40,451	\$	7,088,597
Totals at Historic Cost	\$_	7,144,344	\$	9,329	\$	40,451	\$	7,113,222
Less Accumulated Depreciation Buildings and Improvement Vehicles and Equipment	\$	1,376,122 1,865,408	\$	152,039 198,499	\$	40,451	\$ 	1,528,161 2,023,456
Total Accumulated Depreciation	\$_	3,241,530	\$	350,538	\$	40,451	\$	3,551,617
Governmental Activities Capital Assets, Net	\$_	3,902,814	\$ <u></u>	(341,209)	\$ <u></u>	0	\$ <u></u>	3,561,605

Current year depreciation expense was charged to governmental functions as follows:

General Government	\$	54,612
Judicial		38,599
Public Safety		26,426
Road and Bridge		192,233
Cultural and Recreation		35,021
Extension Service		3,647
Total Depreciation Expense	\$_	350,538

D. RISK MANAGEMENT

Workers' Compensation

During the year ended September 30, 2020, employees of the County were covered by a workers' compensation plan administered by Henderson Agency, Inc. The County paid a contribution of \$14,249 for the year ended September 30, 2020. These figures are subject to change based upon actual payroll figures.

-26-KING COUNTY, TEXAS

NOTES TO FINANCIAL STATEMENTS FOR THE FISCAL YEAR ENDED SEPTEMBER 30, 2020

Health Care

During the year ended September 30, 2020, employees of the County were covered by a health insurance plan (the Plan). The County paid 100% of each employee's monthly premium plus 50% for dependent coverage. Employees, at their option, authorized payroll withholdings to pay remaining premiums for dependents. All premiums were paid to a licensed insurer. The Plan was authorized by Article 3.51-2, Texas Insurance Code and was documented by contractual agreement. The cost to the County for the year ended September 30, 2020 was \$188,681.

E. RETIREMENT PENSION PLAN

Plan Description:

The County provides retirement and death benefits for all of its full-time and part-time employees through a non-traditional defined benefit pension plan in TCDRS. The Board of Trustees of TCDRS is responsible for the administration of the statewide agent multiple-employer public employee retirement system consisting of 798 nontraditional defined benefit pension plans. TCDRS in the aggregate issues a Comprehensive Annual Financial Report (CAFR) on a calendar basis. The CAFR is available upon written request from the Board of Trustees at P.O. Box 2034, Austin, Texas 78768-2034.

The plan provisions are adopted by the governing body of the employer, within the options available in the Texas state statutes governing TCDRS. Members can retire at ages 60 and above with eight or more years of service, with 30 years of service regardless of age, or when the sum of their age and years of service equals 75 or more. Members are vested after eight years of service.

Members are vested after eight years of service but must leave their accumulated contributions in the plan to receive any employer-financed benefit. Members who withdraw their personal contributions in a lump sum are not entitled to any amounts contributed by their employer.

Benefit amounts are determined by the sum of the employee's contributions to the plan, with interest, and employer-financed monetary credits. The level of these monetary credits is adopted by the governing body of the employer within the actuarial constraints imposed by the Texas state statutes governing TCDRS so that the resulting benefits can be expected to be adequately financed by the employer's commitment to contribute. At retirement, death, or disability, the benefit is calculated by converting the sum of the employee's accumulated contributions and the employer-financed monetary credits to a monthly annuity using annuity purchase rates prescribed by the Texas state statutes governing TCDRS.

Pension Plan Fiduciary Net Position:

Detailed information about the TCDRS fiduciary net position is available in a separately-issued CAFR that includes financial statements and required supplementary information mentioned in the above section.

-27-KING COUNTY, TEXAS

NOTES TO FINANCIAL STATEMENTS FOR THE FISCAL YEAR ENDED SEPTEMBER 30, 2020

The information provided by TCDRS shows the following information regarding the Pension Plan fiduciary net position for the County as of December 31, 2019.

Net Pension Liability (Asset)	 Total
Total Pension Liability	\$ 4,921,657
Less: Plan Fiduciary Net Position	 (5,032,897)
Net Pension Liability (Asset)	\$ (111,240)
Net Position as Percentage of Total Pension Liability	102.26%

Benefits Provided:

TCDRS provides service and disability retirement, as well as death and survivor benefits, to eligible employees (and their beneficiaries). The normal service retirement is at age 60 with eight years of credited service, when the sum of the member's age and years of credited service equals 75 or more years, or after 30 years of service regardless of age. There are no automatic post-employment benefit changes; including automatic COLAs. Ad hoc post-employment benefit changes, including ad hoc COLAs can be granted by the Texas Legislature as noted in the plan description above.

Contributions:

The plan is funded by monthly contributions from employee deposits and from employer contributions based on the covered payroll of employee members. Under the variable rate plan provisions, the contribution rate of the employer is actuarially determined annually. The required contribution was determined as part of the December 31, 2019 actuarial valuation using the entry age actuarial cost method.

The actuarial assumptions at December 31, 2019 included (a) an eight percent investment rate of return (net of administrative expenses), and (b) a projected salary increase of 4.90%. Both (a) and (b) included an inflation component of 2.75%. The actuarial value of assets was determined using techniques that spread the effects of short-term volatility in the market value of investments over a five-year period. The employer contribution rate was 11.68% for 2019. The deposit rate payable by employee members is the rate of seven percent as adopted by the governing body of the employer. The employee deposit rate and the employer contribution rate may be changed by the governing body of the employer within the options available in the Texas state statutes governing TCDRS.

	Contribution Rates			
	2020	2019		
Member Employer	7.00% 12.01%	7.00% 11.68%		
FY 2020 Employer Contributions	\$	79,257		
FY 2020 Member Contributions	\$	46,508		

-28-KING COUNTY, TEXAS

NOTES TO FINANCIAL STATEMENTS FOR THE FISCAL YEAR ENDED SEPTEMBER 30, 2020

Actuarial Assumptions:

The total pension liability in the December 31, 2019 actuarial valuation was determined using the following actuarial assumptions:

Valuation Date December 31, 2019
Actuarial Cost Method Entry Age Normal

Amortization Method

Smoothing Period 5 years

Recognition Method Non-asymptotic

Corridor None
Remaining Amortization Period 8 years
Discount Rate 8.10%

Long-Term Expected Investment

Rate of Return* 8.10%

Salary Increases* 3.25% - 4.90%

Payroll Growth Rate 2.25%

The actuarial methods and assumptions are primarily based on a study of the County's workforce and estimate of benefits it will pay its employees. The economic and demographic assumptions have been established based on the 2017 experience study for TCDRS, details of which can be found in the 2017 Investigation and Experience Report on the TCDRS website. The RP-2014 Active Employee Mortality Table was used with a two-year set-forward for males and a four-year setback for females.

<u>Discount Rate:</u>

The discount rate used to measure the total pension liability was 8.10%. There was no change in the discount rate since the previous year. The projection of cash flows used to determine the discount rate assumed that contributions from plan members and those of the contributing employers and the non-employer contributing entity are made at the statutorily required rates. Based on those assumptions, the pension plan's fiduciary net position was projected to be available to make all future benefit payments of current plan members. Therefore, the long-term expected rate of return on pension plan investments was applied to all periods of projected benefit payments to determine the total pension liability. The long-term rate of return on pension plan investments is 8.10%. The long-term expected rate of return on pension plan investments was determined using a building-block method in which best-estimates ranges of expected future real rates of return (expected returns, net of pension plan investment expense and inflation) are developed for each major asset class. These ranges are combined to produce the long-term expected rate of return by weighting the expected future real rates of return by the target asset allocation percentage and by adding expected inflation.

^{*}Includes Inflation of 2.75%

-29-KING COUNTY, TEXAS

NOTES TO FINANCIAL STATEMENTS FOR THE FISCAL YEAR ENDED SEPTEMBER 30, 2020

Best estimates of geometric real rates of return for each major asset class included in the Systems target asset allocation as of December 31, 2019 are summarized below:

Target	Long-Term Expected Portfolio Real
Allocation	Rate of Return*
14.50%	5.20%
20.00%	8.20%
2.50%	5.50%
7.00%	5.20%
7.00%	5.70%
3.00%	-0.20%
12.00%	3.14%
11.00%	7.16%
4.00%	6.90%
3.00%	4.50%
2.00%	8.40%
6.00%	5.50%
8.00%	2.30%
100.00%	
	Allocation 14.50% 20.00% 2.50% 7.00% 7.00% 3.00% 12.00% 4.00% 3.00% 2.00% 6.00% 8.00%

^{* -} Geometric real rates of return in addition to assumed inflation of 1.80%, per Cliffwater's 2020 capital market assumptions

Discount Rate Sensitivity Analysis:

The following schedule shows the impact of the net pension liability (asset) if the discount rate used was one percent less than and one percent greater than the discount rate that was used (8.10%) in measuring the 2019 net pension liability (asset).

	1% Decrease in			1% Increase in
	Discount Rate (7.1%)	_	Discount Rate (8.1%)	Discount Rate (9.1%)
Total Pension Liability	\$ 5,436,561	\$	4,921,657	\$ 4,477,163
Fiduciary Net Position	(5,032,897)		(5,032,897)	(5,032,897)
Net Pension Liability / (Asset)	\$ 403,664	\$	(111,240)	\$ (555,734)

-30-KING COUNTY, TEXAS

NOTES TO FINANCIAL STATEMENTS FOR THE FISCAL YEAR ENDED SEPTEMBER 30, 2020

<u>Pension Liabilities, Pension Expense, and Deferred Outflows of Resources and Deferred Inflows of Resources Related to Pensions:</u>

At December 31, 2019, the County reported an asset of \$111,240 for its proportionate share of the TCDRS net pension asset.

The net pension liability (asset) was measured as of December 31, 2019 and the total pension liability used to calculate the net pension liability (asset) was determined by an actuarial valuation as of that date. The employer's proportion of the net pension liability (asset) was based on the employer's contributions to the pension plan relative to the contributions of all employers to the plan for the period January 1, 2019 through December 31, 2019.

For the plan year ended December 31, 2019, there were no changes in assumptions and plan provisions.

At December 31, 2019, the County reported its proportionate share of the TCDRS deferred outflows of resources related to pensions from the following sources:

Deferred

Amortization of

		Deletted
	Οι	utflows (Inflows) of
		Resources
Net Differences Between Expected and Actual Economic Experience	\$	(60,923)
Changes of Assumptions		5,740
Net Difference Between Projected and Actual Earnings		(130,908)
Contributions Paid to TCDRS Subsequent to the Measurement Date		60,260
Total	\$	(125,831)

The net amounts of the employer's balances of deferred outflows and inflows of resources related to pensions will be recognized in pension expense as follows:

	, amorazation or	
	Deferred	
	Outflows/(Inflows) of	
	Resources	
2020	\$ (7,344)	
2021	(61,741)	
2022	19,795	
2023	(76,541)	
2024	0	
Thereafter	0	

-31-KING COUNTY, TEXAS

NOTES TO FINANCIAL STATEMENTS FOR THE FISCAL YEAR ENDED SEPTEMBER 30, 2020

At December 31, 2019, the County reported deferred resource outflows and inflows of resources for the TCDRS pension plan as follows:

	Deferred ows (Inflows) of Resources
Total Net Amounts as of December 31, 2018 Measurement Date	\$ 248,988
Contributions Made Subsequent to the Measurement Date	60,260
Contributions Made Prior to the Measurement Date	(58,194)
Net Deferred Outflows/(Inflows) related to the year ending December 31, 2019	(371,280)
Amortization of Deferred Outflows/(Inflows)	 (5,605)
Total Net Amounts as of December 31, 2019 Measurement Date	\$ (125,831)

Pension Expense:

Pension expense for the plan for the year ended December 31, 2019 was \$89,542 and was calculated as follows:

	_	Pension Expense
Service Cost Interest on Total Pension Liability Effect of plan changes	\$	96,565 380,088
Administrative Expenses Member Contributions Expected Investment Return Net of Investment Expenses Amortization of Deferred Inflows and Outflows of Resources Other	_	3,835 (46,262) (356,262) 5,605 5,973
Total Amount as of December 31, 2019	\$	89,542

Employees Covered by Benefit Terms:

At the December 31, 2019 valuation and measurement date, the plan reported the following regarding employees covered by the benefit terms:

Inactive Employees or Beneficiaries Currently Receiving Benefits	15
Inactive Employees Entitled to but not Yet Receiving Benefits	9
Active Employees	21
Total Plan Employees	45

-32-KING COUNTY, TEXAS

NOTES TO FINANCIAL STATEMENTS FOR THE FISCAL YEAR ENDED SEPTEMBER 30, 2020

F. INVENTORY

The County reports inventories of raw material (crushed rock) using the first-in, first-out method of valuation. As of September 30, 2020, the County had crushed rock inventory of \$294,264.

G. CAPITAL LEASE PAYABLE

During the year ended September 30, 2020, the County entered into a capital lease agreement to purchase a 2020 Mack Truck. The lease terms include three annual payments of \$16,895 with a balloon payment of \$80,000. The first annual payment is due on September 15, 2020, the second annual payment is due on September 15, 2021, and the third annual payment and balloon payment are both due on September 15, 2022. The implied interest rate is 3.65%. The outstanding balance at September 30, 2020 is \$106,495.

H. ACCRUED COMPENSATED ABSENCES

Accrued compensated absences amounts are not accrued in governmental funds using the modified accrual basis of accounting, but are reflected in the government-wide Statement of Net Position. At September 30, 2020, accrued employee benefits recorded on the Statement of Net Position were for vacation pay and accumulated compensated time in the amount of \$7,005.

I. LITIGATION AND COMMITMENTS

There is no pending litigation against the County at September 30, 2020, that would have a material effect on the financial statements.



Exhibit B-1

SCHEDULE OF CHANGES IN NET PENSION (ASSET) LIABILITY AND RELATED RATIOS FOR THE YEAR ENDED SEPTEMBER 30, 2020

TOTAL PENSION LIABILITY	_	12/31/2014	-	12/31/2015	-	12/31/2016	-	12/31/2017	_	12/31/2018	_	12/31/2019
Service Cost Interest Cost Effect of Plan Changes Effect of Economic/Demographic Losses Effect of Assumptions Changes or Inputs Benefit Payments/Refunds of Contributions	\$	91,869 298,765 12,079 (137,954)	\$	92,167 318,747 (9,569) (139,594) 40,419 (205,959)	\$	107,823 327,798 (42,084) (159,082)	\$	96,593 348,627 (66,029) 22,960 (201,999)	\$	104,790 363,160 144,377 (105,975) (261,005)	\$	96,565 380,088 11,429 (318,402)
Net Change in Total Pension Liability	\$	264,759	\$	96,211	\$	234,455	\$	200,152	\$	245,347	\$	169,680
Total Pension Liability, Beginning	_	3,711,053	_	3,975,812	_	4,072,023	-	4,306,478	_	4,506,630	_	4,751,977
Total Pension Liability, Ending	\$_	3,975,812	\$_	4,072,023	\$_	4,306,478	\$_	4,506,630	\$_	4,751,977	\$	4,921,657
FIDUCIARY NET POSITION												
Employer Contributions Member Contributions Benefit Payments/Refunds of Contributions Investment Income, Net of Expenses Administrative Expenses Other	\$	78,553 48,791 (137,954) 260,254 (3,067) 6,362	\$	72,360 48,332 (205,959) (34,586) (2,910) (4,346)	\$	72,708 48,243 (159,082) 294,842 (3,201) (23,075)	\$	72,644 50,000 (201,999) 612,490 (3,148) (1,093)	\$	74,071 48,823 (261,005) (89,732) (3,613) (3,640)	\$	77,191 46,262 (318,402) 738,971 (3,835) (5,973)
Net Change in Fiduciary Net Position	\$	252,939	\$	(127,109)	\$	230,435	\$	528,894	\$	(235,096)	\$	534,214
Fiduciary Net Position, Beginning	_	3,848,620	_	4,101,559	_	3,974,450	-	4,204,885	_	4,733,779	_	4,498,683
Fiduciary Net Position, Ending	\$_	4,101,559	\$_	3,974,450	\$_	4,204,885	\$_	4,733,779	\$_	4,498,683	\$_	5,032,897
NET PENSION (ASSET) LIABILITY	\$_	(125,747)	\$_	97,573	\$_	101,593	\$_	(227,149)	\$_	253,294	\$_	(111,240)
Fiduciary Net Position as a % of Total Pension Liability	_	103.16%	_	97.60%	_	97.64%	-	105.04%	_	94.67%	_	102.26%
County's Covered-Employee Payroll	\$_	697,012	\$_	690,457	\$_	689,184	\$	714,292	\$_	697,470	\$_	660,882
Net Pension Asset/Liablity as a % of Covered Employee Payroll	_	-18.04%	_	14.13%	_	14.74%	-	-31.80%	_	36.32%	_	-16.83%

Note: Only six years of data is presented in accordance with GASBS #68, paragraph 138. "The information for all periods for the ten year schedules that are required to be presented as required supplementary information may not be available initially. In these cases, during the transition period, that information should be presented for as many years as are available. The schedules should not include information that is not measured in accordance with the requirements of this Statement."

The accompanying notes are an integral part of this statement.

-34-KING COUNTY, TEXAS

Exhibit B-2

SCHEDULE OF EMPLOYER CONTRIBUTIONS FOR THE YEAR ENDED SEPTEMBER 30, 2020

Year Ending September 30,	 Actuarially Determined Contribution	Actual Employer Contribution		 Contribution Deficiency (Excess)	 Pensionable Covered Payroll (1)	Actual Contribution as a % of Employee Covered Payroll
2015	\$ 73,857	\$	73,857	\$ -	\$ 691,304	10.68%
2016	73,033		73,033	-	693,060	10.54%
2017	72,416		72,416	-	705,805	10.26%
2018	73,672		73,672	-	701,170	10.51%
2019	76,504		76,504	-	670,644	11.41%
2020	79,257		79,257	-	664,389	11.93%

Note: Only six years of data are presented in accordance with GASBS #68, paragraph 138. "The information for all periods for the ten year schedules that are required to be presented as required supplementary information may not be available initially. In these cases, during the transition period, that information should be presented for as many years as are available. The schedules should not include information that is not measured in accordance with the requirements of this Statement."

The accompanying notes are an intergral part of this statement.

-35-KING COUNTY, TEXAS

Exhibit B-3

BUDGETARY COMPARISON - GENERAL FUND FOR THE YEAR ENDED SEPTEMBER 30, 2020

		(Una Budgete				Variance with Final Budget Positive or	
		Original		Final		Actual	(Negative)
Revenue:	· <u> </u>			_		_	
Taxes:							
Property Taxes	\$	1,881,730	\$	1,881,730	\$	1,885,565	\$ 3,835
License and Permits		20,800		20,800		19,820	(980)
Intergovernmental Revenue and Grants		25,847		25,847		29,581	3,734
Charges for Services		1,875		1,875		10,467	8,592
Fines and Fees		9,830		9,830		25,331	15,501
Investment Earnings		45,000		45,000		62,370	17,370
Rents and Royalties		900		900		1,200	300
Other Revenue		585,500		585,500		26,112	(559,388)
Total Revenues	\$	2,571,482	\$	2,571,482	\$	2,060,446	\$ (511,036)
Expenditures:							
Current:							
General Government	\$	676,927	\$	681,388	\$	695,312	\$ (13,924)
Judicial		121,983		108,344		108,470	(126)
Public Safety		681,966		446,623		447,952	(1,329)
Road and Bridge		944,033		749,567		739,459	10,108
Cultural and Recreation		56,380		54,521		54,521	
Extension Service		90,193		89,147		89,147	
Total Expenditures	\$	2,571,482	\$	2,129,590	\$	2,134,861	\$ (5,271)
Excess of Revenues							
Over Expenditures	\$_	0	\$ _	441,892	\$_	(74,415)	\$ (516,307)
Other Financing Sources:							
Sale of Real and Personal Property	\$		\$		\$	3,454	\$ 3,454
Transfers Out				(752,442)			752,442
Total Other Financing Sources	\$	0	\$	(752,442)	\$	3,454	\$ 755,896
Net Change in Fund Balances	\$	0	\$	(310,550)	\$	(70,961)	\$ 239,589
Fund Balances - Beginning		4,168,866		4,168,866	_	4,168,866	
Fund Balances - Ending	\$_	4,168,866	\$_	3,858,316	\$_	4,097,905	\$ 239,589

-36-KING COUNTY, TEXAS

NOTES TO REQUIRED SUPPLEMENTARY INFORMATION FOR THE YEAR ENDED SEPTEMBER 30, 2020

A. PENSION PLAN

CHANGES OF BENEFIT TERMS

There were no changes of benefit terms that affected measurement of the total pension liability during the measurement period.

CHANGES OF ASSUMPTIONS

There were no changes of assumptions or inputs that affected measurement of the total pension liability during the measurement period.

B. BUDGETARY DATA

The County follows these procedures in establishing budgetary data reflected in these financial statements:

- 1. In the event the Commissioners' Court increases property taxes three percent or less, no public hearing is required. If the Court increases taxes more than three but less than eight percent, then a public hearing is required prior to final adoption. If the Court increases taxes more than eight percent, a public hearing is required and taxes are subject to a rollback petition and election. Beginning with the 1999 tax levy, any increase in property taxes will require a public hearing.
- 2. Public hearings are conducted at the King County Courthouse to obtain taxpayer comments.
- 3. Prior to October 1, the budget is legally enacted through adoption of an order by the Commissioners' Court.
- 4. Any amendments altering expenditures of any department must be approved by the Commissioners' Court. There must be an emergency condition existing in order for the Court to increase the total budget.
- 5. Budgets for the various funds are adopted on a basis consistent with generally accepted accounting principles (GAAP), with the exception of tax revenues being reported on the cash basis. Budget and actual amounts are recorded on the same basis.
- 6. Expenditures in excess of appropriations are required by state statutes to be reported down to the department classification.
- 7. The budgeted amounts presented in these statements are as originally adopted, or as amended by, the Commissioners' Court during the year ended September 30, 2020.

C. EXCESS EXPENDITURES OVER APPROPRIATIONS

The excess expenditures over appropriations were covered by available unassigned fund balance and other financing sources.



-37-KING COUNTY, TEXAS

Exhibit C-1

COMBINING BALANCE SHEET NON-MAJOR GOVERNMENTAL FUNDS SEPTEMBER 30, 2020

	E	Sheriff Education Fund		JP Technology Fund		Courthouse Security Fund		Records lanagement Fund	Total Non-Major Governmental Funds		
ASSETS: Cash and Cash Equivalents	\$	3,068	\$	98	\$	235	\$	27,432	\$	30,833	
Caon and Caon Equivalente	<u> </u>	0,000	*		* —		~ —	27,102	~ —	00,000	
Total Assets	\$	3,068	\$	98	\$	235	\$	27,432	\$	30,833	
LIABILITIES AND FUND BALANCES: LIABILITIES: Total Liabilities	\$	0_	\$	0_	\$	0_	\$	0_	\$	0_	
FUND BALANCES: Restricted For: Sheriff Education JP Technology Courthouse Security Records Management	\$	3,068	\$	98	\$	235	\$	27,432	\$	3,068 98 235 27,432	
Total Fund Balances	\$	3,068	\$	98	\$	235	\$	27,432	\$	30,833	
Total Liabilities and Fund Balances	\$	3,068	\$	98	\$	235	\$	27,432	\$	30,833	

-38-KING COUNTY, TEXAS

Exhibit C-2

COMBINING STATEMENT OF REVENUES, EXPENDITURES, AND CHANGES IN FUND BALANCES - NON-MAJOR GOVERNMENTAL FUNDS FOR THE YEAR ENDED SEPTEMBER 30, 2020

		Sheriff Education Fund		JP Fechnology Fund		Courthouse Security Fund	_	Records Management Fund	<u>-</u>	Total Non-Major Sovernmental Funds
Revenue: Fines and Fees	\$		\$	279	\$	543	\$	3,186	\$	4,008
Intergovernmental Revenue and Grants	Ψ	685	Ψ	213	Ψ	040	Ψ	3,100	Ψ	685
Total Revenues	\$	685	\$	279	\$	543	\$	3,186	\$	4,693
Expenditures: Current:										
General Government Public Safety	\$		\$	893	\$	2,375	\$	3,434	\$	5,809 893
Total Expenditures	\$	0	\$	893	\$	2,375	\$	3,434	\$	6,702
Net Change in Fund Balances	\$	685	\$	(614)	\$	(1,832)	\$	(248)	\$	(2,009)
Fund Balances - Beginning		2,383		712		2,067	_	27,680		32,842
Fund Balances - Ending	\$	3,068	\$	98	\$	235	\$_	27,432	\$_	30,833



Bolinger, Segars, Gilbert & Moss, L.L.P.

CERTIFIED PUBLIC ACCOUNTANTS

PHONE: (806) 747-3806 FAX: (806) 747-3815

8215 NASHVILLE AVENUE

Lubbock, Texas 79423-1954

REPORT ON INTERNAL CONTROL OVER FINANCIAL REPORTING AND ON COMPLIANCE AND OTHER MATTERS BASED ON AN AUDIT OF FINANCIAL STATEMENTS PERFORMED IN ACCORDANCE WITH GOVERNMENT AUDITING STANDARDS

Independent Auditor's Report

To the Honorable Judge and Members of the Commissioners' Court of King County, Texas

We have audited, in accordance with the auditing standards generally accepted in the United States of America and the standards applicable to financial audits contained in *Government Auditing Standards* issued by the Comptroller General of the United States, the financial statements of the governmental activities, each major fund, and the aggregate remaining fund information of King County, Texas (the County), as of and for the year ended September 30, 2020, and the related notes to the financial statements, which collectively comprise the County's basic financial statements, and have issued our report thereon dated February 8, 2021.

Internal Control Over Financial Reporting

In planning and performing our audit of the financial statements, we considered the County's internal control over financial reporting (internal control) to determine the audit procedures that are appropriate in the circumstances for the purpose of expressing our opinions on the financial statements, but not for the purpose of expressing an opinion on the effectiveness of the County's internal control. Accordingly, we do not express an opinion on the effectiveness of the County's internal control.

A deficiency in internal control exists when the design or operation of a control does not allow management or employees, in the normal course of performing their assigned functions, to prevent, or detect and correct, misstatements on a timely basis. A material weakness is a deficiency, or a combination of deficiencies, in internal control such that there is a reasonable possibility that a material misstatement of the entity's financial statements will not be prevented, or detected and corrected on a timely basis. A significant deficiency is a deficiency, or a combination of deficiencies, in internal control that is less severe than a material weakness, yet important enough to merit attention by those charged with governance.

Our consideration of internal control was for the limited purpose described in the first paragraph of this section and was not designed to identify all deficiencies in internal control that might be material weaknesses or significant deficiencies, and therefore, material weaknesses or significant deficiencies may exist that were not identified. Given these limitations, during our audit we did not identify any deficiencies in internal control that we consider to be material weaknesses. However, material weaknesses may exist that have not been identified.

Compliance and Other Matters

As part of obtaining reasonable assurance about whether the County's financial statements are free from material misstatement, we performed tests of its compliance with certain provisions of laws, regulations, contracts, and grant agreements, noncompliance with which could have a direct and material effect on the determination of financial statement amounts. However, providing an opinion on compliance with those provisions was not an objective of our audit, and accordingly, we do not express such an opinion. The results of our tests disclosed no instances of noncompliance or other matters that are required to be reported under *Government Auditing Standards*.

Purpose of this Report

The purpose of this report is solely to describe the scope of our testing of internal control and compliance and the results of that testing, and not to provide an opinion on the effectiveness of the entity's internal control or on compliance. This report is an integral part of an audit performed in accordance with *Government Auditing Standards* in considering the entity's internal control and compliance. Accordingly, this communication is not suitable for any other purpose.

Balinger, Segars, Silbert & Mars LLP

Certified Public Accountants

Lubbock, Texas

February 8, 2021